

POSSIBILITY

When it comes to building your Business Inabox, the possibilities are endless.

Whether you are looking for a retail unit, workshop trailer or a fully equipped kitchen, you have come to the right place! Ifor Williams trailers will help you plan, design and build a great trailer exactly as you want it. As with all of our custom trailers we understand every customer will have their own unique requirements.

The design process is a key factor in making your ideas a reality. The design and layout of your specialist trailer and selection of appropriate equipment are critical to the success of your business.

Once we have a clear understanding of your needs, we can provide you with a quote and some preliminary drawings. When the quote is agreed and the order is finalised, we can produce accurate, 3D drawings giving you detailed information for your approval.

By following our step by step guide you can create and customise the perfect trailer for your needs.

Submit your enquiry for a free no obligation quotation.

CUSTOMER DETAILS - *Indicates field required

*Name
*Contact Number
*Email Address
Address
DISTRIBUTOR DETAILS - (required for correspondence)
Distributor
Contact Number









STEP 1 - TYPE OF TRAILER	STEP 4 - REAR OF TRAILER
□ BOXVAN	☐ SOLID REAR WALL
☐ WORKSHOP	☐ REAR WALL WITH DOOR
CATERING (Please go to page 6 for the dedicated Catering section)	RAMP
EXHIBITION UNIT (Please go to page 8 for the dedicated Exhibition Unit section)	☐ COMBINED RAMP DOORS
☐ RETAIL	☐ VAN DOORS
☐ BESPOKE	☐ ROLLER SHUTTER
If you're unsure about the type of trailer that would be best suited, please give	☐ OTHER
details on the business, service or product you would like to use the trailer for:	Please specify:
	STEP 5 - BULKHEAD
STEP 2 - SIZE	(Bulkhead included with living accommodation as standard)
(Please see page 17 in the Business Inabox Brochure for trailer dimensions)	☐ BULKHEAD WITH DOOR
	☐ BULKHEAD WITHOUT DOOR
L (TAN AXLE)	□ NO BULKHEAD
☐ L (TRI AXLE)	☐ OTHER
STEP 3 - WALLS AND FLOORS	Please specify:
(Insulated walls required in living section, Plywood walls required if heavy items or cargo rails fixed to wall, Plywood floors required for heavy duty applications)	
☐ PLYWOOD WALLS	STEP 6 - LIVING AREA
☐ INSULATED WALLS	(Please refer to the dedicated living section for further details)
☐ PLYWOOD FLOORS	□ NO LIVING
☐ INSULATED FLOORS	☐ WITH LIVING
□ OTHER	☐ CUSTOMISE
Please specify:	Please specify:

STEP 7 - WINDOWS AND ROOF LIGHTS
(Roof light - 400mm²)
 □ DOUBLE GLAZED LARGE FRONT WINDOW □ DOUBLE GLAZED SIDE WINDOW □ LIVING AREA ROOF LIGHT (comes as standard) □ M - ROOF LIGHT max X6 Quantity □ L - ROOF LIGHT max X8 Quantity
STEP 8 - WATER
(If you require water, please specify for what use and our design engineer can assist you further with your options. Please note a 40ltr water tank comes as standard with living)
□ NO WATER□ WATER
Uses and further information:
STEP 9 - POWER
(If you require power, please specify for what use and our design engineer can assist you further with your options. Please note that 12v comes as standard with living)
☐ 12v ☐ 230v
Uses:
STEP 10 - LIGHTING
(If neither of the above lighting options are selected then please note that a car powered light will be fitted as standard)
□ LED SPOTLIGHTS□ EXTERNAL DOOR LIGHTS□ OTHER□ NO LIGHTING
Uses:

STEP 11 - VINYL GRAPHICS AND TRAILER WRAPPING		
☐ COMPANY LOGO AND DETAILS		
☐ GRAPHICS/DECALS		
☐ PARTIAL TRAILER WRAP		
☐ FULL TRAILER WRAP		
☐ INTERNAL WRAPPING		
STEP 12 - FLOOR COVERING		
☐ ALUMINIUM TREADPLATE		
☐ VINYL FLOORING		
☐ RUBBER MATTING		
□ OTHER		
Please specify:		
STEP 13 - WALL COVERING		
☐ ALUMINIUM TREADPLATE		
☐ SLAT WALL (Retail)		
☐ OTHER		
Please specify:		

LIVING AREA OPTIONS

If you have chosen to include living accommodation within your trailer some of the features come as standard. Other features are available as additional extras. If you would like to discuss the living layout further please select 'Customise' and provide as much information as possible.

OPTIONAL
☐ ELECTRIC/GAS FRIDGE
☐ TV/DVD
☐ OVERHEAD STORAGE OVER SINK
☐ LEATHER UPHOLSTERY
☐ HEATER
☐ HOT WATER
☐ MANUAL FLUSH TOILET (L)
☐ ELECTRIC FLUSH TOILET (L)
☐ PORTA POTTI
☐ SHOWER (L)
☐ MIRROR
☐ OUTSIDE TAP
☐ CUSTOMISE



TRAILER AND ADDITIONAL OPTIONS

R00F AWNING	☐ SIDE LOCKER
TRAILER COVER	☐ CORNER STEADIES
☐ ENCLOSED TENT	☐ PROP STANDS
☐ WHEEL CHOCKS	☐ TRAILER AID
WALL MOUNTED AWNING	OUTSIDE LIGHTS

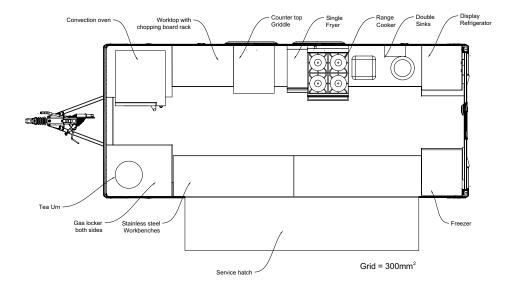
CATERING TRAILER

Whether you are looking for a basic concession trailer, a vending trailer or a fully equipped professional stainless steel kitchen you have come to the right place! Ifor Williams Trailers will help you plan, design, and build a great trailer exactly as you want it. As with all of our custom trailers we understand every customer will have their own unique requirements.

The design process is key in making your ideas a reality. The design and layout of your specialist trailer and selection of appropriate equipment are critical to the success of your business.

Once we have a clear understanding of your needs, we can provide you with a quote and some preliminary drawings. When the quote is agreed and the order is finalised, we can produce accurate, 3D drawings giving you detailed information for your approval.

We recommend the following 3 catering equipment specialists - Parry, Lincat and Blue Seal, if you would prefer to use a different manufacturer please give details in the space provided.



STEP 1 - SIZE (Please see page 17 in the Business Inabox Brochure for trailer dimensions) ПМ L (TAN AXLE) L (TRI AXLE) STEP 2 - FUEL ☐ LPG - (Propane) MAINS - (16A Limit) OTHER Please specify: STEP 3 - VINYL GRAPHICS AND TRAILER WRAPPING COMPANY LOGO AND DETAILS GRAPHICS/DECALS PARTIAL TRAILER WRAP ☐ FULL TRAILER WRAP Additional Information:

CATERING TRAILER - EQUIPMENT

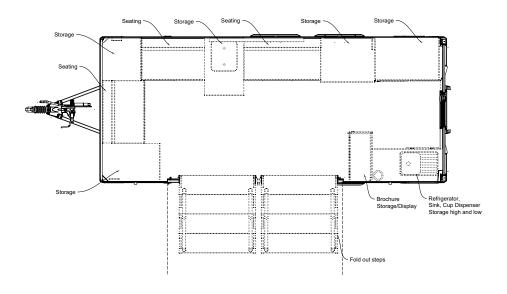
EQUIPMENT	MANUFACTURER (PARRY, LINCAT, BLUE SEAL, OTHER)	MODEL (IF KNOWN)	SIZE (IF KNOWN)	ADDITIONAL INFORMATION
GRIDDLE				
BAIN MARIE				
FRYER/FRYER RANGES				
OVEN				
НОВ				
WATER BOILER				
REFRIGERATION				
COFFEE MACHINE				
PLATE/FOOD WARMER				
FOOD DISPLAY				
OTHER				

EXHIBITION UNIT

Whether you are looking for an exhibition unit for demonstrations, product launches, information displays or presentations, you have come to the right place! Ifor Williams Trailers will help you plan, design, and build a great trailer exactly as you want it. As with all of our custom trailers we understand every customer will have their own unique requirements.

The design process is key in making your ideas a reality. The design and layout of your specialist trailer and specifications are critical to the success of your business.

Once we have a clear understanding of your needs, we can provide you with a quote and some preliminary drawings. When the quote is agreed and the order is finalised, we can produce accurate, 3D drawings giving you detailed information for your approval.



STEP 1 - SIZE (Please see page 17 in the Business Inabox Brod	chure for trailer dimensions)		
☐ M ☐ L (TAN AXLE) ☐ L (TAN AXLE)			
STEP 2 - POWER (Please note 12v and 230v Hook Up come as star ONBOARD GENERATOR	ndard)		
☐ LPG (PROPANE)			
STEP 3 - SPECIAL FEATURES			
☐ DISABLED ACCESS ☐ ☐ COMFORTABLE FITTED SEATING ☐	ADDITIONAL STORAGE SPOTLIGHTS AUDIO VISUAL SYSTEMS FLAG POLES		
Kitchen Area: FRIDGE (LPG or 230v hook up required) SINK/TAP STORAGE			
STEP 4 - VINYL GRAPHICS AND TRAILER WRAPPING			
□ COMPANY LOGO AND DETAILS□ GRAPHICS/DECALS□ PARTIAL TRAILER WRAP□ INTERNAL WRAPPING□ FULL TRAILER WRAP			
Additional Information::			

SECURITY

The Ifor Williams commitment to trailer security

Each trailer is fitted with an ID plate which has a unique serial number etched on it. Additionally, the drawbar has a different unique number cut through it, which is virtually impossible to alter without noticeably affecting the appearance of the numbers and galvanised finish.

TER - The national plant and equipment register

When you register your new trailer it is automatically registered with TER (The National Plant and Equipment Register). Their mission is to combat plant theft and fraud in the UK and Europe. By registering ownership, both technical and marking details can be made available to international police forces through TER. All Ifor Williams Trailers include free registration to TER once your trailer is registered by your distributor.

For further information on TER please see their web site at www.ter-europe.org

DATATAG

Datatag is Europe's leading electronic tagging system and was originally developed to combat theft in the UK Motorcycle industry. Datatag transponders (tags) are miniature transmitters. These are hidden deep within the trailer during manufacture, and transmit a unique code that can only be read with special scanning guns. These are issued to Police and HM Customs free of charge. On recovery of a stolen trailer the identity of the trailer can be verified and the rightful owner contacted.

For further information on Datatag please visit their web site at www.datatag.co.uk

Datatags are fitted as standard to all Ifor Williams Trailers Business Inabox for extra security and peace of mind.

TRAILER WEIGHTS

BIAB Boxvan	BIAB Boxvan	Gross Weight	Unladen Weight - Standard Trailer*
BIAB Boxvan M 3500kg 1310kg	BIAB Boxvan M	3500kg	1310kg
BIAB Boxvan L 3500kg 1450kg	BIAB Boxvan L	3500kg	1450kg

Tri-axle BIAB L Boxvan also available - add 110kg

BIAB Workshop	Gross Weight	Unladen Weight - (Trailer including living accommodation and services with treadplate in rear of trailer*)
BIAB Workshop M	3500kg	1900kg
BIAB Workshop L	3500kg	1975kg


Add 110kg L Tri-axle

Trailer Weights shown are for BIAB Boxvan in M and L, and for Workshop M and L trailer with living accommodation, services and treadplate in rear of trailer.



CUSTOMISE YOUR OWN BIAB M


(Catering, Exhibition Unit, Workshop, Retail or Bespoke)



300mm²

CUSTOMISE YOUR OWN BIAB L

(Catering, Exhibition Unit, Workshop, Retail or Bespoke)



300mm²











BRITAIN'S LEADING
TRAILER MANUFACTURER

Ifor Williams Trailers Ltd Cynwyd, Corwen, Denbighshire LL21 0LB UK Telephone +44 (0)1490 412527 sales@iwt.co.uk

For further information visit our comprehensive website **www.iwt.co.uk**

Product design, descriptions, colours, specifications etc. correct at time of going to press. We constantly strive to improve our products, and from time to time this may result in changes to our range or to individual models. Please check that design, description, colours, specifications described in this brochure are still valid at the time of placing an order.

Our distributors have extensive product knowledge and will be pleased to offer assistance in the selection of your trailer.

© Ifor Williams Trailers Ltd 2015. All rights reserved.

No part of this publication may be reproduced in any form or by any means, without the prior written permission of Ifor Williams Trailers Ltd.